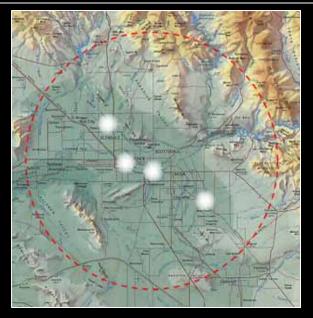



# A NEW AMERICAN UNIVERSITY



Observations


January 26-28, 2004 www.asu.edu/cdp "In the press of meeting current needs, many Universities lack a strong vision which looks over the horizon. Unlike corporations, great universities can never move their corporate headquarters. Therefore, in planning a campus, one must see individual decisions in the context of decades, not years. Within this profound lesson is an idea that no one building is more important than the campus as a whole."

Dean W. Currie – VP for Finance - Rice University



## WHAT DIFFERENCE DOES A CAMPUS PLAN MAKE?

 To plan for growth such that every dollar spent improving the physical campus supports ASU's mission





 So that our daily decisions are part of a optimistic long term vision





To raise our aspirations





To raise money



# Observations





Principles & Concept



Final Plan

Design Guidelines

Precincts

#### Observations







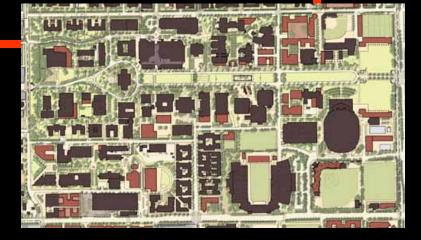
#### Principles & Concept



#### **Precincts**


Final Plan

Design Guidelines



**DRAFT** 

#### Observations














Principles & Concept



**Precincts** 




Final Plan

**DRAFT** 

#### Observations







Principles & Concept





Final Plan



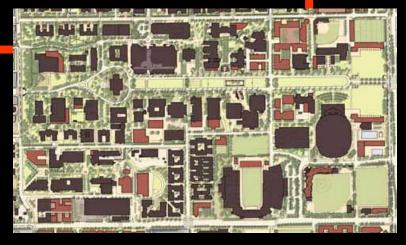








**Precincts** 



**June-December 2003 Observations** 

**September 2003 Vision White Paper** 

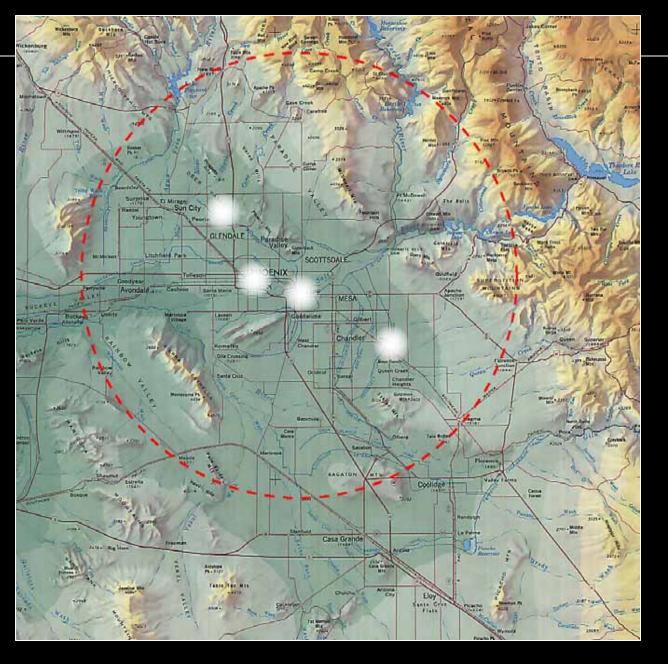
**January 2004 Planning Principles and Concept Development** 

January-June 2004 District Workshops

**July-Aug 2004 Final Plan and Guidelines Development** 

**Sept - Oct 2004 Draft Final Plan Public Forums** 

**Fall 2004 Arizona Board of Regents Presentation** 



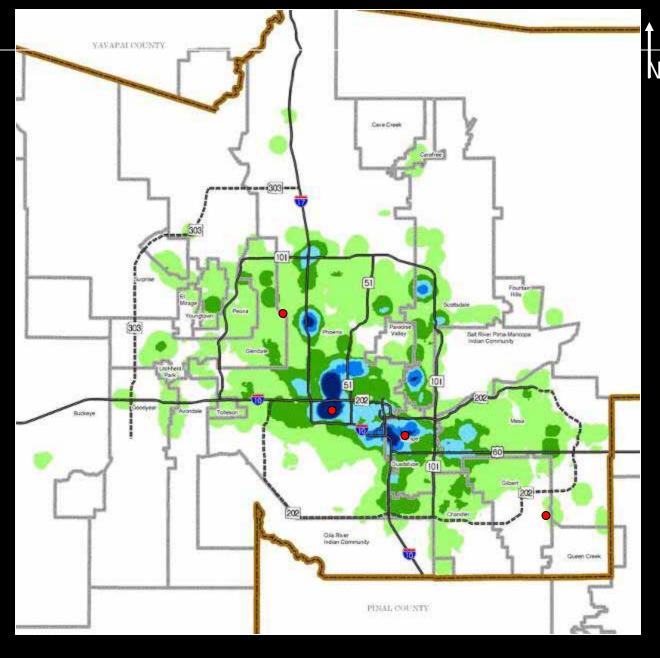
one university many places

POPULATION DISTRIBUTION 2000

one university many places

POPULATION DISTRIBUTION 2025

one university many places




DRAFT

YAVAPAT COUNTY Cave Creek Fourtain Selt River Pirts Manospa Indian Community Ols River

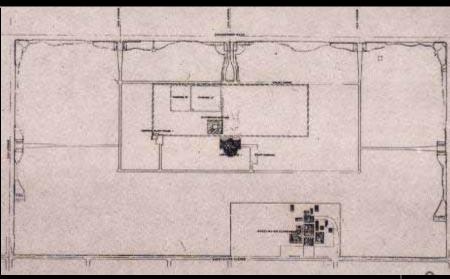
PINAL COUNTY.

DRAFT

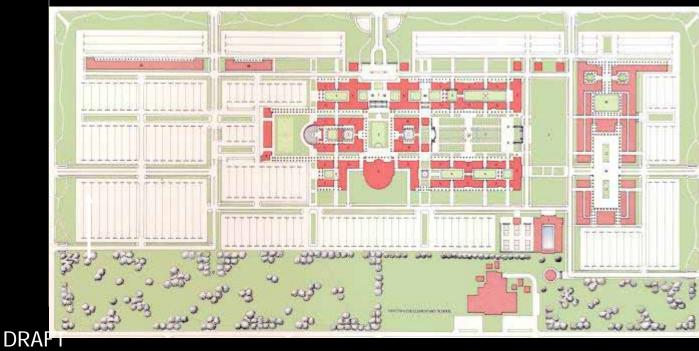




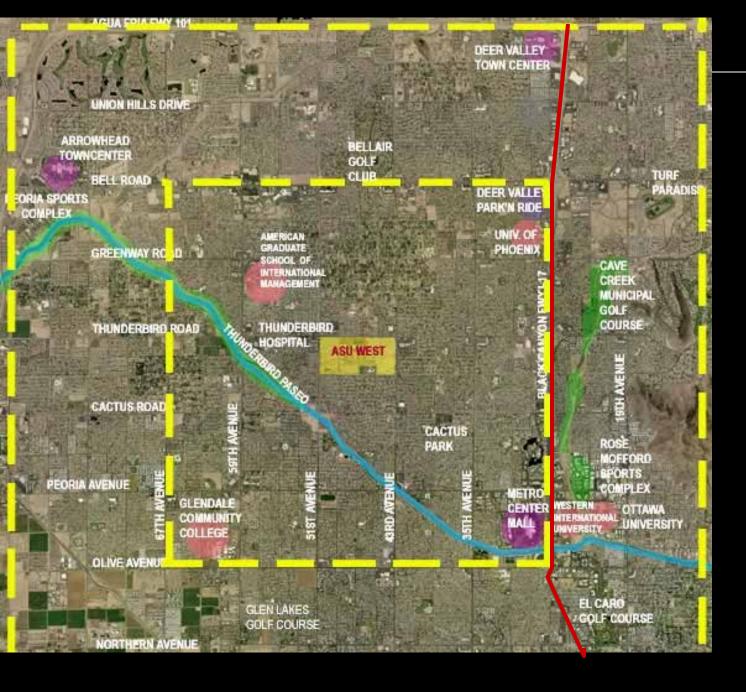
# 1987 MASTER PLAN HISTORY





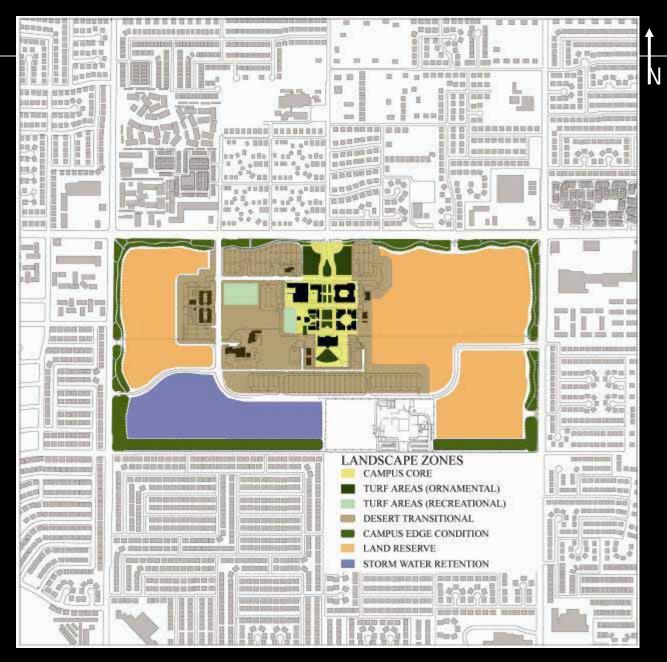


## **REGIONAL PLANS**









## EXISTING OPEN SPACE



Ceremonial Lawn and Plaza



Student Recreational Area



Desert Transitional Space



Campus Edge Condition



Land Reserve



Storm Water Retention Area

Low-density Residential
2.5-3.5 du/ac

High-density Residential 12-20 du/ac

Sweetwater Elem. School

**Parks** 

Commercial

ASU Property Line

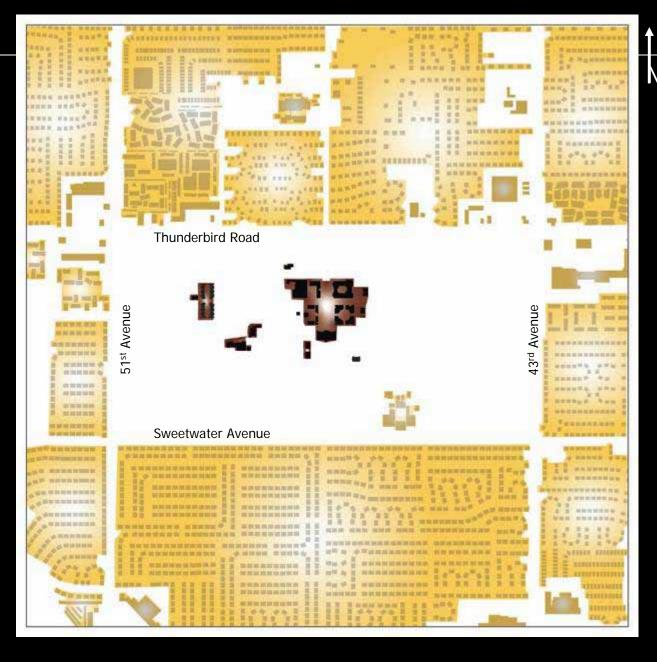


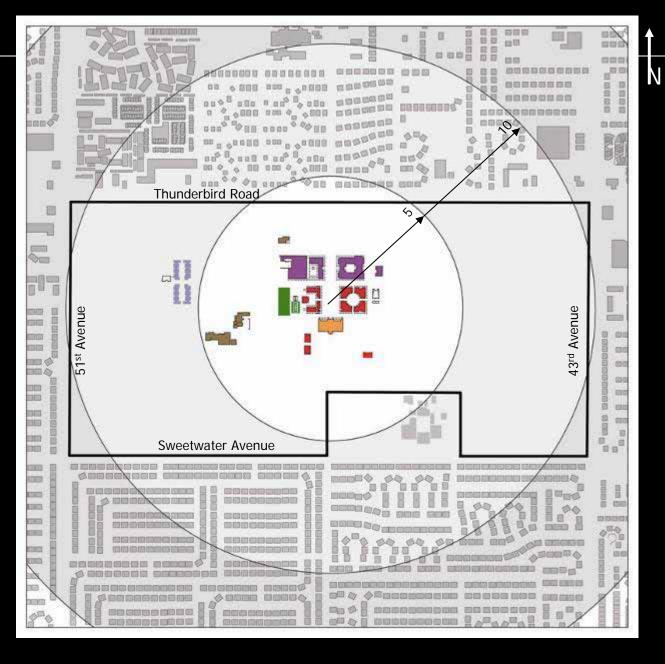


**Campus Edge** 

**Neighborhood Edge** 







## EXISTING BUILDING USE

**Academic** 

Housing

**Support** 

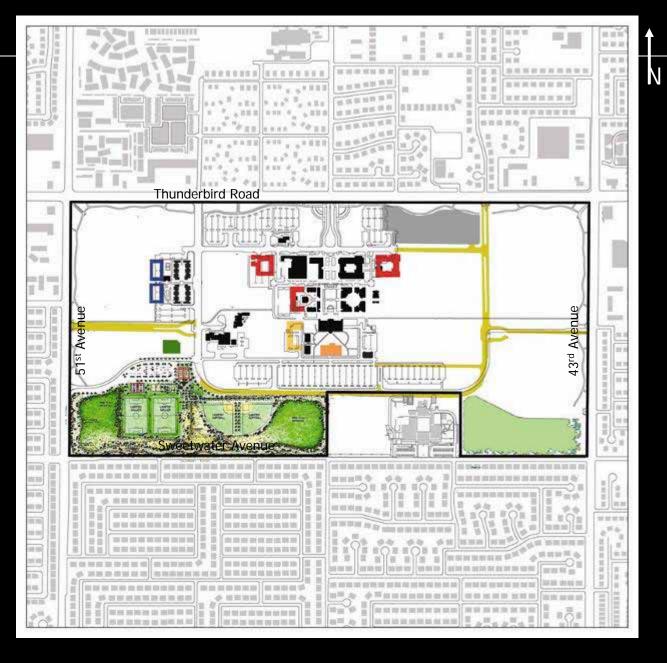
Library

Athletic/Recreation

**ASU West Campus** 

**Service** 





## PLANNED PROJECTS

**Academic** 

Housing

**Support** 

Library

Recreation/Water Ret.

**Surface Parking** 

ASU Property Line



# Surface Parking

ASU Property Line

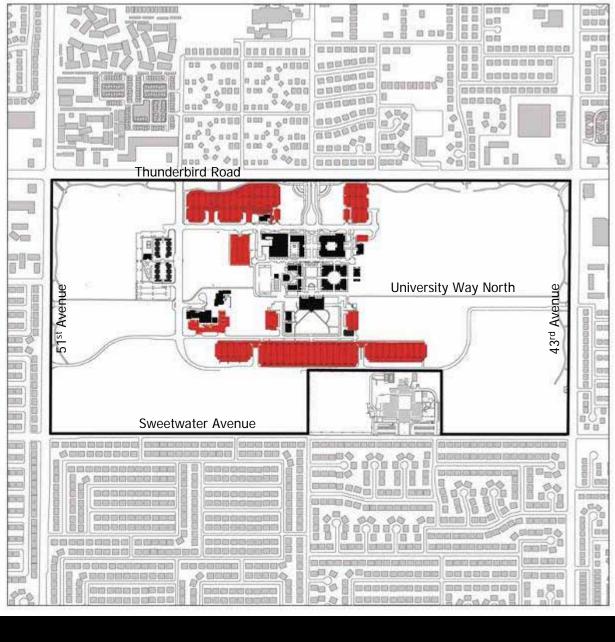
Total spaces: 2,100

Current estimated demand: 2,000

 Build-out estimated demand: 4,500 (assuming unchanged travel patterns)

 Does not consider special event needs



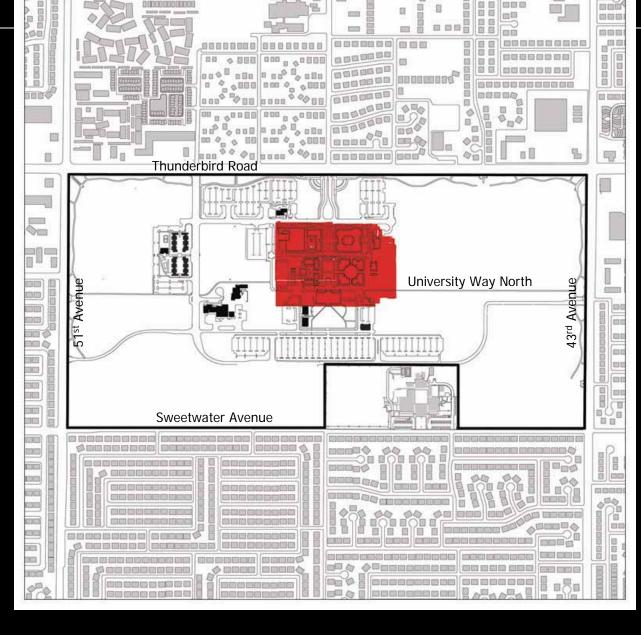




ASU Property Line

Total spaces: 2,100

15.67 Acres





## Surface Parking

ASU Property Line

• Total spaces: 2,100

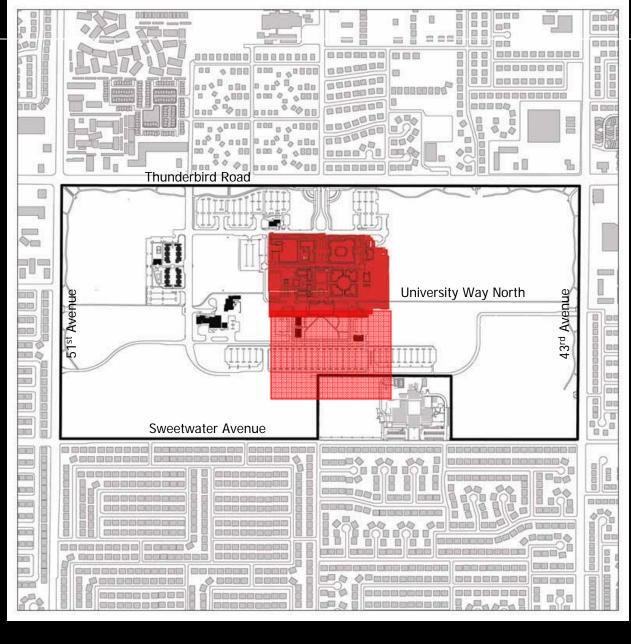
15.67 Acres

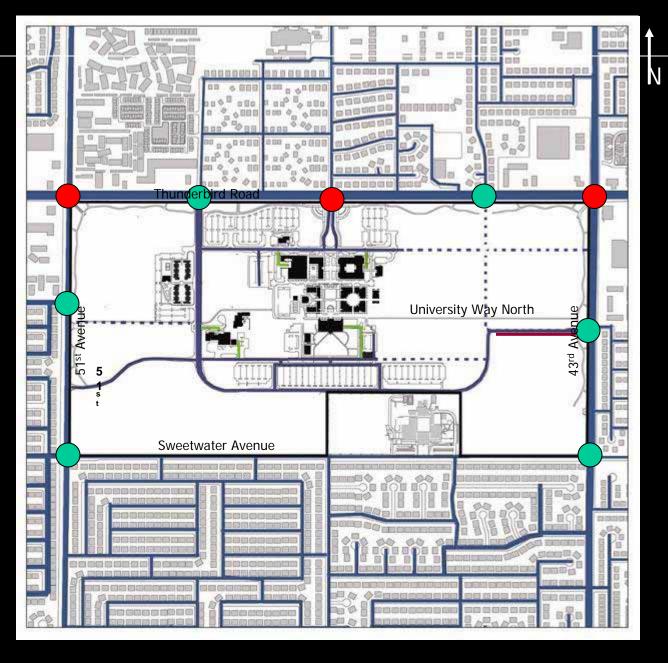
 Build-out estimated demand: 4,500

 (assuming unchanged travel patterns)

 33.6 Acres







## CIRCULATION AUTOMOBILE

**Vehicular Circulation** 

**Service Circulation** 

Signalized Intersection

Non-signalized Intersection

Planned Streets



# CAMPUS IMAGE



Express University Mission as an educational, intellectual and cultural center in the West Valley within an intellectually stimulating living/learning environment

Create a vibrant 24/7 community

Continue to design campus to address climate, sense of place, and sustainable development principles

Connect and encourage interaction with the greater West Valley Community

